0

**This site is being upgraded.** It's an early, in-progress version of an improved ESF Transparency Portal.

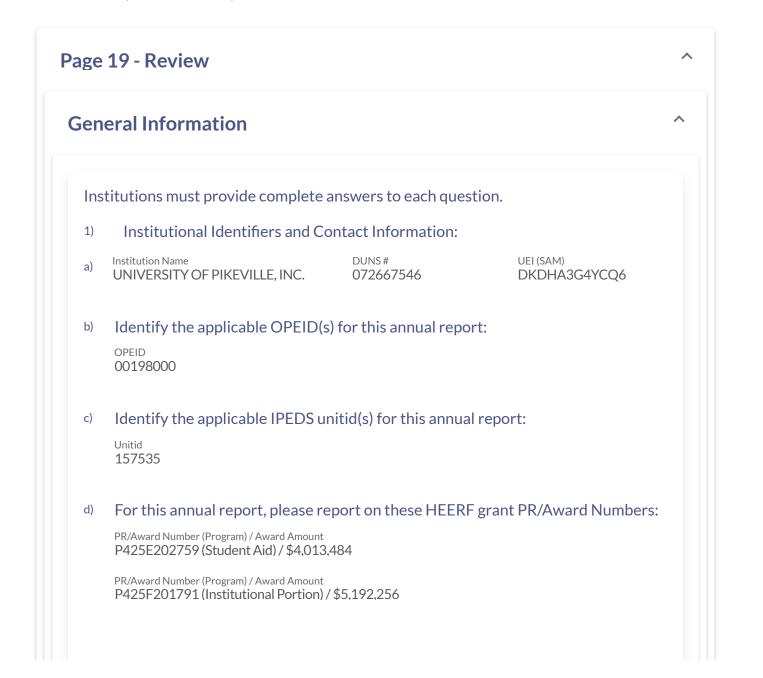


ESF / ESF Reporting / HEER - 072667546 - Year Four - Page 19 - Review

HEER

# Recipient Reporting Data Collection - Year Four

Submitted: Gollihue, Brandi - 6/21/2024, 4:39:21 PM



PR/Award Number (Program) / Award Amount
P425M200952 (Strengthening Institutions Program)
& III funds available prior to the end of the reporting period, making this your final annual report?



If your institution did not expend all available HEERF grant funds by the end of the reporting period, and will not have any HEERF expenditures to report after the current reporting period (including, for example, because funds have expired), please respond "YES" indicating that this will be your final annual report.

#### **Websites**

^

- 3) Reporting on institution websites:
  - a) HEERF quarterly reporting webpage URL:

Quarterly Reporting URL https://www.upike.edu/undergraduate/financial-aid/consumer-information/

https://www.upike.edu/undergraduate/financial-aid/consumer-information/

b) Student and Institutional Portion Reporting: Provide all active website URLs posted by your campus, or by the institution on behalf of your campus(es), as required by the public posting requirement from the May 13, 2021 notice in the Federal Register<sup>2</sup> for the student and institutional portion including any active URLs that provide archived information.<sup>3</sup>

<sup>2</sup>See https://www.federalregister.gov/d/2021-10196

 $^3$ Include active landing/portal page(s) for quarterly reporting webpage(s). In addition, report any active quarterly reporting webpage(s) not referenced or linked from landing or portal pages including those that were published prior to quarterly reporting guidance

(https://www2.ed.gov/about/offices/list/ope/heerfquarterlyreport2022.pdf)

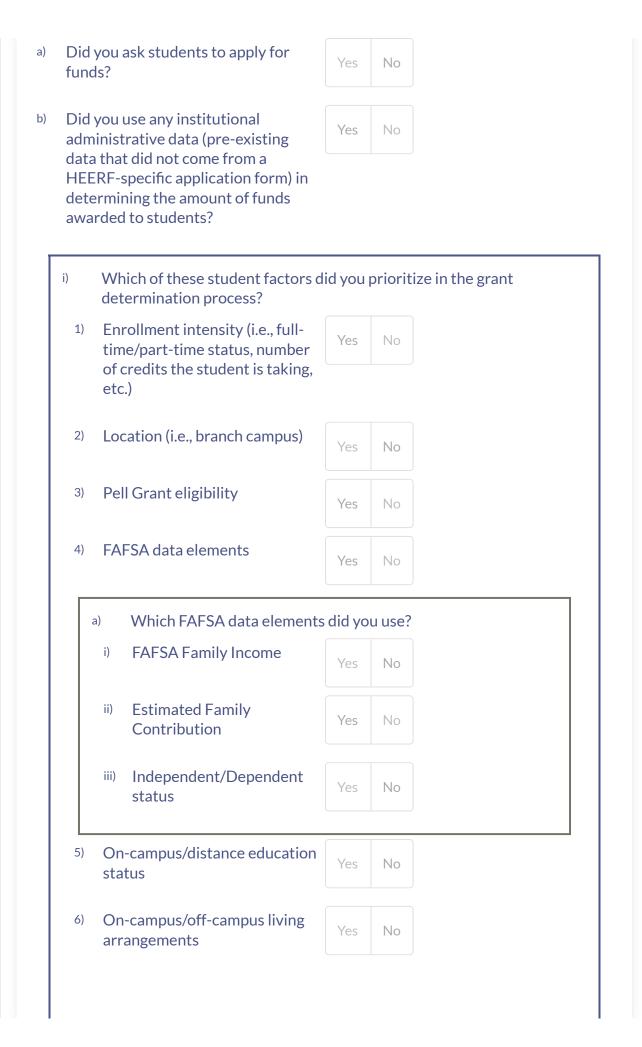
# **How Aid Helped**

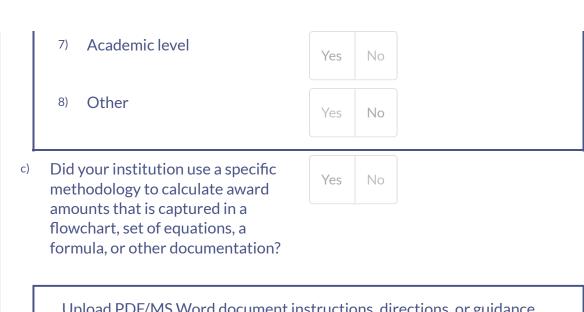


- 4) How has HEERF helped your institution and your students?
  - a) HEERF enabled my institution to continue offering planned programs (i.e., programs of study listed in our course catalog) that were at risk of discontinuation due to pandemic-related factors

	Disagree	Neutral	Agree	Strongly agree	N/A	Unable to Determine
						uition, fees, books, supplies grants, merit scholarships)
HEERF ena					led by	providing them
Strongly disagree	Disagree	Neutral	Agree	Strongly agree	N/A	Unable to Determine
e) HEERF en				faculty, staff, er ere at risk of un		
		•				
contractor pandemic- Strongly disagree		•	Agree	Strongly agree	N/A	Unable to Determine
pandemic- Strongly disagree  HEERF ena	Disagree abled my ir	Neutral	Agree to purch	Strongly agree  nase COVID tes dents and facult	sts, hea	

5) How did your institution determine which students received emergency financial aid grants to students and how much each student would receive? Please indicate if any of the following strategies were used at least once during the reporting period

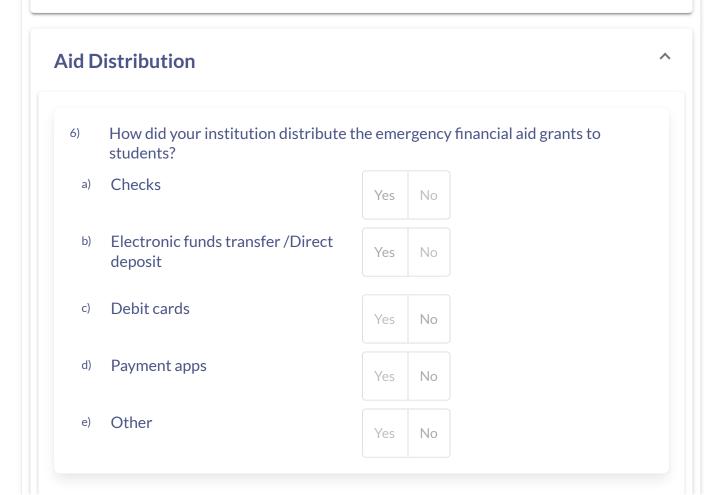




Upload PDF/MS Word document instructions, directions, or guidance. Include screenshots of relevant websites

The grantee has uploaded 1 file(s) in response to this question.

File Name	Size	Last Modified
amount to students determination may 23.docx	16.6 KB	6/18/2024, 9:34:39 AM



# **Emergency Grants - Guidance**

7) Did your institution provide any instructions, directions, or guidance to students (e.g., FAQs) about the emergency financial aid grants upon disbursement?



Upload PDF/MS Word document instructions, directions, or guidance. Include screenshots of relevant websites

The grantee has uploaded 1 file(s) in response to this question.

File Name	Size	Last Modified	
cares money notification may 2023.pdf	416.4 KB	6/18/2024, 9:40:02 AM	

# **Emergency Grants - Counts, Student, and Institution Funds**

- What percentage of students received emergency grants and how much did students receive in emergency grants by fund type and student type?

  Note: Institutions must provide complete answers to each question.
- a) Complete the following table:

When IPEDS definitions apply (categories labeled with "(IPEDS categories)" in the form), use the same category for each student that is used to report to IPEDS. For the second and third annual HEERF reports (reporting on calendar years 2021 and 2022 in early 2022 and early 2023 respectively), if a student is not reported to IPEDS, for example because they are not enrolled for credit in courses that could lead to an award, then report that student under "Students not categorized in IPEDS." In the fourth, and fifth annual HEERF reports "Students not categorized in IPEDS" will no longer be an option in the form and institutions will need to track all of their students (regardless of if they would be included in IPEDS enrollment counts) and categorize them using the IPEDS classification methodology

**Emergency Financial Aid Grants Awarded to Students**: Report only disbursements related to Emergency Financial Aid Grants including using those grants to satisfy outstanding accounts. Any disbursements unrelated to Emergency Financial Aid Grants should not be included in the reported expenditures

	Undergraduate <sub>6</sub> full-time <sub>8</sub> Pell grant recipients <sub>9</sub>	Undergraduate <sub>6</sub> full-time <sub>8</sub> Non- Pell grant recipients <sub>10</sub>	Undergraduate <sub>6</sub> part-time Pell  grant recipients	Undergraduate <sub>6</sub> part-time Non- Pell grant recipients	Gra full reci
Number of Students How many students were enrolled? (unduplicated count for the reporting period)	Number	Number	Number	Number	Numb
	790	674	13	82	1,22:
Number of HEERF Student Recipients - Emergency Grants to Students (unduplicated) How many students received HEERF emergency financial aid grants? (unduplicated across all HEERF sections)	Number	Number	Number	Number	Numb
	514	427	10	24	O
HEERF (a)(1) Student Aid Portion Amount Disbursed What was the amount disbursed directly to students as Emergency	Amount \$ 39,593.00	Amount \$ 22,075.00	Amount \$ 1,000.00	Amount \$ 1,325.00	Amoui \$ 0.00

	Undergraduate <sub>6</sub> full-time <sub>8</sub> Pell grant recipients <sub>9</sub>	Undergraduate <sub>6</sub> full-time <sub>8</sub> Non- Pell grant recipients <sub>10</sub>	Undergraduate <sub>6</sub> part-time Pell  grant recipients	Undergraduate <sub>6</sub> part-time Non- Pell grant recipients	Gra full reci
Financial Aid Grants?					
HEERF (a)(1) Student Aid Portion Amount Disbursed What was the amount of Emergency Financial Aid Grants applied to satisfy student's outstanding account balance upon receiving affirmative written consent from students to do so? If funds were not used for this purpose, report \$0. Include only amounts that benefited students who directly received Emergency Financial Aid Grants.	Amount	Amount	Amount	Amount	Amoui
	\$ 0.00	\$ 0.00	\$ 0.00	\$ 0.00	\$ 0.0(
HEERF (a)(1) Institutional Portion Amount Disbursed	Amount	Amount	Amount	Amount	Amoui
	\$ 6,982.00	\$ 0.00	\$ 0.00	\$ 0.00	\$ 0.0

	Undergraduate <sub>6</sub> full-time <sub>8</sub> Pell grant recipients <sub>9</sub>	Undergraduate <sub>6</sub> full-time <sub>8</sub> Non- Pell grant recipients <sub>10</sub>	Undergraduate <sub>6</sub> part-time Pell grant recipients	Undergraduate <sub>6</sub> part-time Non- Pell grant recipients	Gra full reci
What was the amount disbursed directly to students as Emergency Financial Aid Grants?					
HEERF (a)(1) Institutional Portion Amount Disbursed What was the amount of Emergency Financial Aid Grants applied to satisfy student's outstanding account balances upon receiving affirmative written consent from students to do so? If funds were not used for this purpose, report \$0. Include only amounts that benefited students who directly received	Amount \$ 0.00	Amount \$ 0.00	Amount \$ 0.00	Amount \$ 0.00	Amou \$ 0.0

	Undergraduate <sub>6</sub> full-time <sub>8</sub> Pell grant recipients <sub>9</sub>	Undergraduate <sub>6</sub> full-time <sub>8</sub> Non- Pell grant recipients <sub>10</sub>	Undergraduate <sub>6</sub> part-time Pell  grant recipients	Undergraduate <sub>6</sub> part-time Non- Pell grant recipients	Gra full reci
Emergency					
Financial Aid					
Grants.					
If funds were used					
to discharge					
account balances					
as lost revenue					
using institutional					
funds without					
affirmative written					
consent, do not					
report here, report					
in 9b as unpaid					
student accounts					
receivable or other					
student account					
debts.					

<sup>&</sup>lt;sup>6</sup>For students in both undergraduate and graduate categories, classify as a graduate student.

# **Emergency Grants - (a)(2), (a)(3), and (a)(4) Funds**

- What percentage of students received emergency grants and how much did students receive in emergency grants by fund type and student type?

  Note: Institutions must provide complete answers to each question.
- a) Complete the following table:

When IPEDS definitions apply (categories labeled with "(IPEDS categories)" in the form), use the same category for each student that is used to report to IPEDS. For the second and third annual HEERF reports (reporting on calendar years 2021 and 2022 in early 2022 and early 2023 respectively), if a student is not reported to IPEDS, for example because they are not enrolled for credit in courses that could lead to an award, then report that student under "Students not categorized in IPEDS." In the fourth, and fifth annual HEERF

<sup>&</sup>lt;sup>7</sup>Students that are not considered undergraduate or graduate students, for example, non-credit students.

 $<sup>^{8}</sup>$ For students who had multiple enrollment intensities, classify as full-time.

<sup>&</sup>lt;sup>9</sup>Designate the student as a Pell grant recipient if the student was a Pell grant recipient at any time within the applicable reporting period.

<sup>&</sup>lt;sup>10</sup>Includes non-FAFSA filers.

reports "Students not categorized in IPEDS" will no longer be an option in the form and institutions will need to track all of their students (regardless of if they would be included in IPEDS enrollment counts) and categorize them using the IPEDS classification methodology

**Emergency Financial Aid Grants Awarded to Students**: Report only disbursements related to Emergency Financial Aid Grants including using those grants to satisfy outstanding accounts. Any disbursements unrelated to Emergency Financial Aid Grants should not be included in the reported expenditures

	Undergraduate <sub>6</sub> full-time <sub>8</sub> Pell grant recipients <sub>9</sub>	Undergraduate <sub>6</sub> full-time <sub>8</sub> Non- Pell grant recipients <sub>10</sub>	Undergraduate <sub>6</sub> part-time Pell  grant recipients	Undergraduate <sub>6</sub> part-time Non- Pell grant recipients	Gradua full-tim recipier
HEERF (a)(2) Amount Disbursed (HBCUs, TCCUs, MSIs, and SIP) What was the amount disbursed directly to students as Emergency Financial Aid Grants? If funds were not used for this purpose, report \$0.	Amount	Amount	Amount	Amount	Amount
	\$ 0.00	\$ 0.00	\$ 0.00	\$ 0.00	\$ 0.00
HEERF (a)(2) Amount Disbursed (HBCUs, TCCUs, MSIs, and SIP) What was the amount of Emergency Financial Aid Grants applied to satisfy	Amount	Amount	Amount	Amount	Amount
	\$ 0.00	\$ 0.00	\$ 0.00	\$ 0.00	\$ 0.00

	Undergraduate <sub>6</sub> full-time <sub>8</sub> Pell grant recipients <sub>9</sub>	Undergraduate <sub>6</sub> full-time <sub>8</sub> Non- Pell grant recipients <sub>10</sub>	Undergraduate <sub>6</sub> part-time Pell  grant recipients	Undergraduate <sub>6</sub> part-time Non- Pell grant recipients	Gradua full-tir recipie
student's					
outstanding					
account					
balances					
upon					
receiving					
affirmative					
written					
consent					
from					
students to					
do so? If					
funds were					
not used					
for this					
purpose,					
report \$0. Include					
only					
amounts					
that					
benefited					
students					
who					
directly					
received –					
Emergency					
Financial					
Aid Grants.					
If funds were					
used to					
discharge account					
balances as lost					
revenue using					
institutional					
funds without					
affirmative					
written consent,					
do not report					
here, report in 9b					

	Undergraduate <sub>6</sub> full-time <sub>8</sub> Pell grant recipients <sub>9</sub>	Undergraduate <sub>6</sub> full-time <sub>8</sub> Non- Pell grant recipients <sub>10</sub>	Undergraduate <sub>6</sub> part-time Pell  grant recipients	Undergraduate <sub>6</sub> part-time Non- Pell grant recipients	Gradua full-tim recipier
as unpaid student accounts receivable or other student account debts.					

 $<sup>^6</sup>$ For students in both undergraduate and graduate categories, classify as a graduate student.

# **Emergency Grants - Min/Max, Calculated Totals, and Averages**

- ^
- 8) What percentage of students received emergency grants and how much did students receive in emergency grants by fund type and student type?

  Note: Institutions must provide complete answers to each question.
- a) Complete the following table:
  - When IPEDS definitions apply (categories labeled with "(IPEDS categories)" in the form), use the same category for each student that is used to report to IPEDS. For the second and third annual HEERF reports (reporting on calendar years 2021 and 2022 in early 2022 and early 2023 respectively), if a student is not reported to IPEDS, for example because they are not enrolled for credit in courses that could lead to an award, then report that student under "Students not categorized in IPEDS." In the third, fourth, and fifth annual HEERF reports "Students not categorized in IPEDS" will no longer be an option in the form and institutions will need to track all of their students (regardless of if they would be included in IPEDS enrollment counts) and categorize them using the IPEDS classification methodology

**Emergency Financial Aid Grants Awarded to Students**: Report only disbursements related to Emergency Financial Aid Grants including using those grants to satisfy outstanding accounts. Any disbursements unrelated to Emergency Financial Aid Grants should not be included in the reported expenditures

<sup>&</sup>lt;sup>7</sup>Students that are not considered undergraduate or graduate students, for example, non-credit students.

<sup>&</sup>lt;sup>8</sup>For students who had multiple enrollment intensities, classify as full-time.

<sup>&</sup>lt;sup>9</sup>Designate the student as a Pell grant recipient if the student was a Pell grant recipient at any time within the applicable reporting period.

<sup>&</sup>lt;sup>10</sup>Includes non-FAFSA filers.

<sup>&</sup>lt;sup>13</sup>Do NOT include funds from the Institutional Resilience and Expanded Postsecondary Opportunity (IREPO) funds as part of this annual performance report.

	Undergraduate <sub>6</sub> full-time <sub>8</sub> Pell grant recipients <sub>9</sub>	Undergraduate <sub>6</sub> full-time <sub>8</sub> Non- Pell grant recipients <sub>10</sub>	Undergraduate <sub>6</sub> part-time Pell  grant recipients	Undergraduate <sub>6</sub> part-time Non- Pell grant recipients	Graduat full-time recipien
Minimum and maximum award Minimum (non-zero amount) combined (combined across HEERF funds) amount awarded to any one student who received any HEERF funds.		Amount \$ 50.00	Amount \$ 50.00	Amount \$ 50.00	Amount \$ 0.00
Minimum and maximum award Maximum combined (combined across HEERF funds) amount awarded to any one student who received any HEERF funds.		Amount \$ 100.00	Amount \$ 100.00	Amount \$ 100.00	Amount \$0.00
HEERF Amount of Grants	Amount \$46,575.00	Amount \$22,075.00	Amount \$1,000.00	Amount \$1,325.00	Amount \$0.00

	Undergraduate <sub>6</sub> full-time <sub>8</sub> Pell grant recipients <sub>9</sub>	Undergraduate <sub>6</sub> full-time <sub>8</sub> Non- Pell grant recipients <sub>10</sub>	Undergraduate <sub>6</sub> part-time Pell  grant recipients	Undergraduate <sub>6</sub> part-time Non- Pell grant recipients	Graduat full-time recipien
Disbursed What was the amount of grants disbursed to students through all HEERF funds?					
Average HEERF Amount Awarded Among students who received HEERF emergency financial aid grants, what was the average award amount per student?	Amount \$90.61	Amount \$51.70	Amount \$100.00	Amount \$55.21	Amount

<sup>&</sup>lt;sup>6</sup>For students in both undergraduate and graduate categories, classify as a graduate student.

<sup>&</sup>lt;sup>7</sup>Students that are not considered undergraduate or graduate students, for example, non-credit students.

 $<sup>^8 \</sup>mbox{For students}$  who had multiple enrollment intensities, classify as full-time.

 $<sup>^{9}</sup>$ Designate the student as a Pell grant recipient if the student was a Pell grant recipient at any time within the applicable reporting period.

 $<sup>^{10}</sup>$ Includes non-FAFSA filers.

- What percentage of students received emergency grants and how much did students receive in emergency grants by fund type and student type?

  Note: Institutions must provide complete answers to each question.
- b) Among the students enrolled in your institution, how many were NOT Title IV eligible throughout their enrollment during the reporting period?

  Enrolled Students Not Eligible
  36

Based on the Department's Final Regulations issued on May 14, 2021 (86 FR 26608, available at https://www.federalregister.gov/d/2021-10190), students are not required to be eligible for Title IV student financial aid in order to receive HEERF emergency financial aid grants. Title IV eligibility for this question is based on the number of students for whom the institution has received an Institutional Student Information Record (ISIR) plus the number of students who completed any alternative form developed by the institution. In reporting these data, students should be classified as Title IV eligible if they were determined to be Title IV eligible at any point during the reporting period.

- The percentage of students enrolled in your institution who were NOT Title IV eligible throughout their enrollment during the reporting period is Percentage of Enrolled Students Not Eligible 1.29%
- c) Among students who received emergency financial aid grants, how many were NOT Title IV eligible throughout their enrollment during the reporting period?

  Students Not Eligible Who Received Grants
  0
  - The percentage of students who received emergency financial aid grants who were not Title IV eligible throughout their enrollment during the reporting period is

    Percentage of Students Not Eligible Who Received Grants
    0.00%

# **Emergency Grants - Race/Ethnicity**

What percentage of students received emergency grants and how much did students receive in emergency grants by fund type and student type?

Note: Institutions must provide complete answers to each question.

d) What number of students were enrolled, what number received emergency grants, and how much grant aid did the students receive by IPEDS race/ethnicity categories?

Race/Ethnicity (IPEDS categories)	Enrolled student count (unduplicated)	Number of students who received at least one Emergency Financial Aid Grant (unduplicated)	What was the total amount of Emergency Financial Aid Grants disbursed to students through all HEERF funds?	Average HEERF Amount Awarded
American Indian	Count	Number	Amount	Amount
or Alaska Native	21	9	\$ 700.00	\$77.78
Asian	Count	Number	Amount	Amount
	219	8	\$ 625.00	\$78.13
Black or African	Count	Number	Amount	Amount
American	177	86	\$ 6,950.00	\$80.81
Hispanic/Latino	Count	Number	Amount	Amount
	98	16	\$ 1,350.00	\$84.38
Native Hawaiian or Other Pacific Islander	Count 11	Number 2	Amount \$ 125.00	Amount \$62.50
White	Count 2,216	Number 831	Amount \$ 59,325.0	Amount \$71.39
Two or more races	Count	Number	Amount	Amount
	44	23	\$ 1,900.00	\$82.61
Race/ethnicity unknown	Count 10	Number O	Amount \$0.00	Amount
Nonresident alien				

	Count 0	Number 0	Amount \$ 0.00	A
Students not categorized in IPEDS	Count O	Number O	Amount \$ 0.00	Amount

# **Emergency Grants - Gender and Age**

- ch did
- What percentage of students received emergency grants and how much did students receive in emergency grants by fund type and student type?

  Note: Institutions must provide complete answers to each question.
  - e) What number of students were enrolled, what number received emergency grants, and how much grant aid did the students receive by IPEDS gender categories?

Gender/Age (IPEDS categories)	Enrolled student count (unduplicated)	Number of students who received at least one Emergency Financial Aid Grant (unduplicated)	What was the total amount of grants disbursed to students through all HEERF funds?	Average HEERF Amount Awarded
Men	Count	Number	Amount	Amount
	1,262	420	\$ 29,800.0	\$70.95
Women	Count	Number	Amount	Amount
	1,534	555	\$41,175.0	\$74.19
Students not categorized in IPEDS	Count O	Number O	Amount \$ 0.00	Amount

What number of students were enrolled, what number received emergency grants and how much grant aid did the students receive by IPEDS age categories?

Institutions should follow IPEDS Fall enrollment guidelines (https://nces.ed.gov/ipeds/use-the-data/survey-components/8/fall-enrollment) for when to capture a student's age. For example, institutions operating on a traditional academic year calendar (semester, trimester, quarter, or 4-1-4) report Fall enrollment as of the

institution's official fall reporting date or October 15. Institutions operating on a calendar that differs by program or that enrolls students on a continuous basis (referred to as program reporters) report Fall enrollment as students enrolled any time during the period August 1 and October 31.

Ages 25 and older	Count	Number	Amount	Amount
	1,068	95	\$8,225.00	\$86.58
Ages 24 and younger	Count	Number	Amount	Amount
	1,728	880	\$ 62,750.0	\$71.31
Age not available in administrative records (e.g., IPEDS, FAFSA, etc.)	Count O	Number O	Amount \$ 0.00	Amount

# **Institutional Expenditures**

- 9) Institutional expenditures
- a) Provide the total amount of HEERF funds expended during the reporting period on each of the following categories:

Providing additional Emergency Financial Aid Grants to students.

Amount in (a)(1) institutional do... Amount in (a)(2) dollars, if applic... \$6,982.00 Amount in (a)(3) dollars, if applic... \$0.00

Explanatory Notes
Provided emergency aid

Using Emergency Financial Aid Grants to cover student outstanding account balances for costs such as debt forgiveness, room, board, tuition, or fees.

Amount in (a)(1) institutional do... \$0.00

Amount in (a)(2) dollars, if applic... \$0.00

Amount in (a)(3) dollars, if applic... \$0.00

es for 86 undergraduate stud e covered 100% of the baland ce.	•
acilities and administrati	ve costs charged on the
Amount in (a)(2) dollars, if applic \$ 0.00	Amount in (a)(3) dollars, if applic. \$ 0.00
	e covered 100% of the balance.  acilities and administration of the balance.

Covering the cost of providing additional technology hardware to students, such as laptops or tablets, or covering the added cost of technology fees.

Amount in (a)(1) institutional do... Amount in (a)(2) dollars, if applic... \$0.00 \$0.00 \$0.00 \$0.00

Providing or subsidizing the costs of high-speed internet to students or faculty to transition to an online environment.

Subsidizing off-campus housing costs due to dormitory closures or decisions to limit housing to one student per room; subsidizing housing costs to reduce housing density; paying for hotels or other off-campus housing for students who need to be isolated; paying travel expenses for students who need to leave campus early due to coronavirus infections or campus interruptions.

Amount in (a)(1) institutional do... \$0.00

Amount in (a)(2) dollars, if applic... \$0.00

Amount in (a)(3) dollars, if applic... \$0.00

Explanatory Notes N/A		
•	ce to reduce density in ea or to add hours to food sei istancing.	
Amount in (a)(1) institutional do \$ 0.00	Amount in (a)(2) dollars, if applic \$ 0.00	Amount in (a)(3) dollars, if applic $\$0.00$
Explanatory Notes N/A		
-	nting additional class sectionse for hiring more instructations.	
Amount in (a)(1) institutional do \$ 0.00	Amount in (a)(2) dollars, if applic \$ 0.00	Amount in (a)(3) dollars, if applic $$0.00$
Explanatory Notes N/A		
The Consolidated Appropriation March 15, 2022, expanded the (a)(2) programs (ALN 84.425J; (a)(2) grant funds now may expectonstruction related to preventic commencing any renovations, cfunds, grantees must receive appropriation of the contraction of the contra	tion, and Real Property P ns Act, 2022 (P.L. 117-103), signed a allowable uses of funds for IHEs tha T84.425K; 84.425L; 84.425M). Spe end them on the acquisition of real p ing, preparing for, and responding to onstruction, or real property projects proval for the project from the Depa ele(s) of construction, renovation, and	into law by President Biden on t received funds under the HEERF ecifically, IHEs that received HEER roperty, renovations, or the coronavirus. Before s supported by HEERF (a)(2) grant rtment.
\$ 0.00	DIE	
Explanatory Notes N/A		

Purchasing, leasing, or renting additional instructional equipment and supplies (such as laboratory equipment or computers) to reduce the number of students sharing equipment or supplies during a single class period and to provide time for disinfection between uses.

	\$ 0.00	\$ 0.00
Explanatory Notes N/A		
Purchasing faculty and	staff training in online ins	struction; or naving
	ff who are providing traini	
Amount in (a)(1) institutional do \$ 0.00	Amount in (a)(2) dollars, if applic \$ 0.00	Amount in (a)(3) dollars, if applic \$0.00
Explanatory Notes N/A		
		//-
enable distance learnir open networks to park	renting additional equipm ng, or upgrading campus w ing lots or public spaces, e	vi-fi access or extending
Amount in (a)(1) institutional do		
\$ 383,361.44	Amount in (a)(2) dollars, if applic \$ 0.00	Amount in (a)(3) dollars, if applic. \$ 0.00
	\$ 0.00	
\$ 383,361.44  Explanatory Notes upgrading classrooms fo  Implementing evidence coronavirus in accorda Include campus safety and operations.	\$ 0.00	\$ 0.00  tor and suppress delines. at campus safety and operations
\$ 383,361.44  Explanatory Notes upgrading classrooms fo  Implementing evidence coronavirus in accorda Include campus safety and opera were not evidence-based, describ.  Amount in (a)(1) institutional do	\$ 0.00  r distance learning  e-based practices to monince with public health guitions activities here. To the extent the	\$ 0.00  tor and suppress delines. at campus safety and operations notes field.
\$ 383,361.44  Explanatory Notes upgrading classrooms fo  Implementing evidence coronavirus in accorda Include campus safety and operations.	\$ 0.00  It distance learning  e-based practices to monition activities here. To the extent the period activities in the explanatory  Amount in (a)(2) dollars, if applic  \$ 0.00	\$ 0.00  tor and suppress delines. at campus safety and operations notes field.  Amount in (a)(3) dollars, if applic.

Conducting direct outreach to financial aid applicants about the opportunity to receive a financial aid adjustment due to the recent unemployment of a family member or independent student, or other circumstances, described in section 479A of the Higher Education Act of 1965.

\$ 0.00	Amount in (a)(2) dollars, if applic \$ 0.00	Amount in (a)(3) dollars, if applic \$ 0.00
Explanatory Notes N/A		//
•	from all sources. RF Lost Revenue FAQs (March 19, 2 tely included in an estimate of lost r	
Amount in (a)(1) institutional do \$ 0.00	Amount in (a)(2) dollars, if applic \$ 0.00	Amount in (a)(3) dollars, if applic \$ 0.00
Explanatory Notes N/A  Other Uses of (a)(1) Ins	titutional Portion funds.	11
Other Uses of (a)(1) Institutional do  0.00  Explanatory Notes	titutional Portion funds.	
N/A Other Uses of (a)(1) Instance Amount in (a)(1) institutional do \$ 0.00	titutional Portion funds.	/r
Other Uses of (a)(1) Instance  Amount in (a)(1) institutional do  \$ 0.00  Explanatory Notes  N/A	titutional Portion funds.  a)(3) funds, if applicable.	/r
Other Uses of (a)(1) Instance  Amount in (a)(1) institutional do  \$ 0.00  Explanatory Notes  N/A		Amount in (a)(3) dollars, if applic\$ 0.00

 $\begin{array}{ll} \mbox{Amount in (a)(1) institutional do...} & \mbox{Amount in (a)(2) dollars, if applic...} \\ \mbox{$456,111.56} & \mbox{$$284,780.18} \end{array}$ \$456,111.56

Amount in (a)(3) dollars, if applic... \$0.00

# Total of Institutional Annual Expenditures

Amount in all institutional dollars \$740,891.74

These categories are the categories described in Question 3 of the HEERF Lost Revenue FAQs (March 19, 2021, available at https://www2.ed.gov/about/offices/list/ope/heerflostrevenuefaqs.pdf).

Academic Resources

Estimated Amount \$ 0.00

Unpaid student accounts receivable or other student account debts (including tuition, fees, and institutional charges)

Estimated Amount \$ 0.00

Room and board

Estimated Amount \$ 0.00

Enrollment declines, including reduced tuition, fees, and institutional charges

Estimated Amount \$ 0.00

Supported research

Estimated Amount \$ 0.00

Summer terms and camps

Estimated Amount \$ 0.00

Auxiliary services sources

Estimated Amount \$ 0.00

Cancelled ancillary events

Estimated Amount \$ 0.00

Disruption of food service

Estimated Amount \$ 0.00

#### **Dormitory** services

Estimated Amount \$0.00

#### Childcare services

Estimated Amount \$0.00

# Use of facilities or venues, including

external events such as weddings, receptions, or conferences (other than facilities associated with

sectarian instruction or religious worship)

**Estimated Amount** \$0.00

#### **Bookstore** revenue

Estimated Amount \$0.00

#### Parking revenue

**Estimated Amount** \$0.00

#### Lease revenue

Estimated Amount \$0.00

### Royalties

**Estimated Amount** \$0.00

#### Other operating revenue

**Estimated Amount** \$0.00

# Total (a)(1) lost

Total (a)(2) lost revenue funds revenue funds

# Total (a)(3) lost

revenue funds

#### **TOTAL LOST REVENUE HEERF**

\$0.00

\$0.00

\$0.00

\$0.00

Estimated amounts need to sum to amounts reported in 9a

Briefly describe the "other operating revenue" reported above:

Brief description

#### **Enrollment - Academic**

10) Provide the unduplicated count of students who were enrolled at least once as a degree/certificate seeking student within the reporting period and their enrollment status at the end reporting period. The three statuses (completed, withdrawn, and still enrolled) need to add up to the total number of students enrolled.

# Enrollment status for all degree/certificate-seeking students for the current reporting period

a) Complete the following table for the applicable reporting period

	Number of degree/certificate seeking students	Number of degree/certificate seeking students who completed a program at your institution during the reporting period	Number of degree/certific seeking stude who did no complete dur the reportin period but we still enrolled your instituti (i.e., last enrollment record at the of the reportin period is not withdraw record at the continuous continuous continuous continuous continuous certain period is not withdraw record at the continuous continuous continuous certain certai
Academic level UNDERGRADUATE STUDENTS For students in both undergraduate and graduate categories, classify as a graduate student	Number	Number	Number
	1,559	195	1,069
Academic level GRADUATE STUDENTS For students in both undergraduate and graduate categories, classify as a graduate student	Number	Number	Number
	1,237	242	956
Pell grant status (undergraduates only) PELL GRANT	Number 803	Number 105	Number 551

RECIPIENTS  Designate the student as a Pell grant recipient if the student was a Pell grant recipient at any time within the applicable reporting period			
Pell grant status (undergraduates only) NON-PELL GRANT RECIPIENTS Designate the student as a Pell grant recipient if the student was a Pell grant recipient at any time within the applicable reporting period	Number	Number	Number
	756	90	518
Enrollment intensity PART-TIME For students who had multiple enrollment intensities, classify as full-time	Number	Number	Number
	111	15	25
Enrollment intensity FULL-TIME For students who had multiple enrollment intensities, classify as full-time	Number	Number	Number
	2,685	422	2,000

# **Enrollment - Race**

Provide the unduplicated count of students who were enrolled at least once as a degree/certificate seeking student within the reporting period and their enrollment status at the end reporting period. The three statuses (completed, withdrawn, and still enrolled) need to add up to the total number of students enrolled.

Enrollment status for all degree/certificate-seeking students for the current reporting period

# a) Complete the following table for the applicable reporting period

	Number of degree/certificate seeking students	Number of degree/certificate seeking students who completed a program at your institution during the reporting period	Number of degree/certific seeking studer who did not complete duri the reporting period but we still enrolled a your institution (i.e., last enrollment record at the e of the reporting period is not withdraw reco
Race/ethnicity (IPEDS categories) AMERICAN INDIAN OR ALASKA NATIVE	Number	Number	Number
	21	2	16
Race/ethnicity (IPEDS categories) ASIAN	Number	Number	Number
	219	29	181
Race/ethnicity (IPEDS categories) BLACK OR AFRICAN AMERICAN	Number	Number	Number
	177	33	99
Race/ethnicity (IPEDS categories) HISPANIC/LATINO	Number	Number	Number
	98	19	66
Race/ethnicity (IPEDS categories) NATIVE HAWAIIAN OR OTHER PACIFIC ISLANDER	Number	Number	Number
	11	O	10

Race/ethnicity (IPEDS categories) WHITE	Number	Number	Number
	2,216	346	1,616
Race/ethnicity (IPEDS categories) TWO OR MORE RACES	Number	Number	Number
	44	6	29
Race/ethnicity (IPEDS categories) RACE/ETHNICITY UNKNOWN	Number	Number	Number
	10	1	9
Race/ethnicity (IPEDS categories) NONRESIDENT ALIEN	Number	Number	Number
	O	O	O

# **Enrollment - Gender/Age**

10) Provide the unduplicated count of students who were enrolled at least once as a degree/certificate seeking student within the reporting period and their enrollment status at the end reporting period. The three statuses (completed, withdrawn, and still enrolled) need to add up to the total number of students enrolled.

Enrollment status for all degree/certificate-seeking students for the current reporting period

a) Complete the following table for the applicable reporting period

	Number of degree/certificate seeking students	Number of degree/certificate seeking students who completed a program at your institution during the reporting period	Number of degree/certifica seeking studen who did not complete durin the reporting period but wer still enrolled a your institutio (i.e., last enrollment record at the er of the reportin period is not a withdraw recor
Gender (IPEDS categories) WOMEN	Number	Number	Number
	1,534	265	1,110
Gender (IPEDS categories) MEN	Number	Number	Number
	1,262	172	915
Age (IPEDS categories) AGES 25 AND OLDER	Number	Number	Number
	1,068	259	751
Age (IPEDS categories) AGES 24 AND YOUNGER	Number	Number	Number
	1,728	178	1,274
Age (IPEDS categories) AGE NOT AVAILABLE IN ADMINISTRATIVE RECORDS (E.G., IPEDS, FAFSA, ETC.)	Number	Number	Number
	O	O	O

Provide the number of full-time equivalent (FTE) positions as of the listed reporting dates by IPEDS categories. (The number of FTE positions includes all staff regardless of whether the position is funded by Federal, State, local, or other funds—including instructional and non-instructional staff and contractors—and equals the sum of the number of full-time positions plus the full-time equivalent of the number of part-time positions).

#### Instructional Staff

An occupational category that is comprised of staff who are either: 1) Primarily Instruction or 2) Instruction combined with research and/or public service. The intent of the Instructional Staff category is to include all individuals whose primary occupation includes instruction at the institution.

Full-time equivalent (FTE) positions as of November 1, 2023

128

Non-Instructional Staff

Full-time equivalent (FTE) positions as of November 1, 2023

257

# **Accreditor Approval**



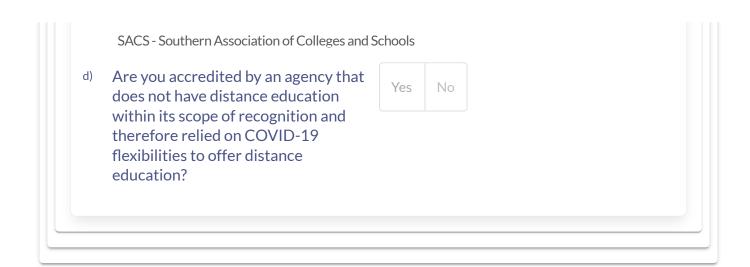
a) Did your institution receive temporary approval from your primary accreditor to offer distance education?



b) Did your institution receive permanent approval from your primary accreditor to offer distance education?



c) Provide the name of your institution's primary accreditor that provided temporary and/or permanent approval



# **Site Resources**

- About the Data
- Grantee Help
- ♣ Data Download
- API Documentation
- Glossary
- **ESF** Contacts
- About the Data
- **3** Grantee Help
  - ▲ Data Download

- API Documentation
- Glossary
- **ESF** Contacts



www.covid-relief-data.ed.gov
An official website of the Department of Education

#### **Website Policies**

Looking for U.S. government information and services? **Visit USA.gov** Looking for U.S. government information and services? **Visit USA.gov** 

# U.S. Department of Education



U.S. Department of Education

